

Unit Discharge ARGT. 1

NOTES:

1. All dimensions are Inches [millimeters]. All dimensions are $\pm 1/4$ " [6mm]. Metric Values are soft conversion.

2. Right hand unit shown, left hand unit opposite. Motor/drive location may be specified Left or Right Hand. Standard control

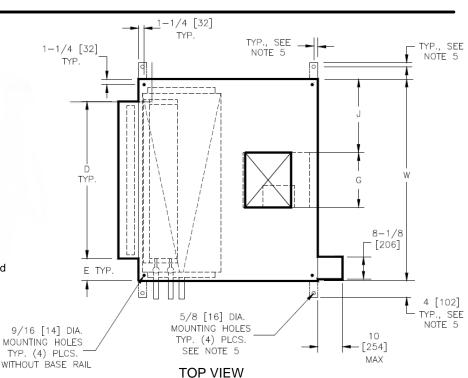
enclosure location matches motor/drive position. 3. Provide sufficient clearance to permit access. To controls and

comply with applicable codes and ordinances.

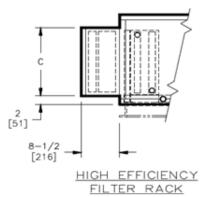
4. See drawing BC-SBHD-16.0 for filter rack details.

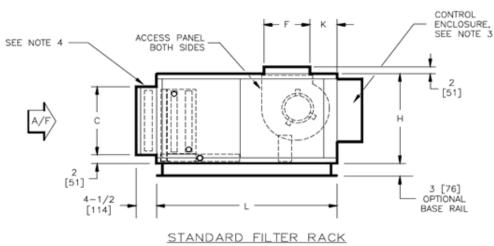
5. Base rail is optional on the base unit. See

drawing BC-SBHD-18.0 Base rails must be used with mixing box. 6. See coil connection details drawings for coil connection sizes and locations.



08-04-2022





SIDE VIEW

DIMENSIONS

SIZE	FAN SIZE	L	W	Н	С	D	E	F	G	J	К
08	9 X 6	40	30	21	16	20	5	10-3/8	8-3/8	10-7/8	7
	[229 X 152]	[1016]	[762]	[533]	[406]	[508]	[127]	[264]	[213]	[276]	[178]
12	9 X 6	40	36	21	16	25	5-1/2	10-3/8	8-3/8	13-7/8	7
	[229 X 152]	[1016]	[914]	[533]	[406]	[635]	[140]	[264]	[213]	[352]	[178]
16	10 X 8	40	44	21	16	39-1/2	2-1/4	11-1/2	10-5/8	16-5/8	8
	[254 X 203]	[1016]	[1118]	[533]	[406]	[1003]	[57]	[292]	[270]	[422]	[203]
20	10 X 8	40	50	22-1/2	16	44-1/2	2-3/4	11-1/2	10-5/8	19-5/8	8
	[254 X 203]	[1016]	[1270]	[572]	[406]	[1130]	[70]	[292]	[270]	[498]	[203]
30	10 X 8	46	59	30	25	51	4	11-1/2	10-5/8	24-1/4	10-1/4
	[254 X 203]	[1168]	[1499]	[762]	[635]	[1295]	[102]	[292]	[270]	[616]	[260]
40	10 X 8	46	68	30	25	59	4-1/2	11-1/2	10-5/8	28-5/8	10-1/4
	[254 X 203]	[1168]	[1727]	[762]	[635]	[1499]	[114]	[292]	[270]	[727]	[260]
New			08/04/22		SP		New Release				
Revision Date		Version Date			Initiated By		Description				

All rights reserved. No part of this work may be reproduced or transmitted in any form or by any means, electronic or mechanical, including photocopying and recording, or by any information storage retrieval system without permission in writing from Superior Rex.